

Carl Tyler

Customize your Sametime Meeting Center, change colors, logos, and learn about the Meeting Center Toolkit.

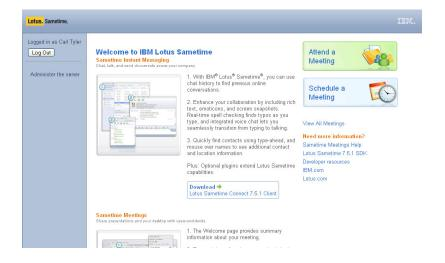
STCenter, STConf, STSrc?

- Three key databases when it comes to Sametime Meetings
- Each performs a different function
- Each Can have a different appearance
- Each can mess with your head, but they're getting better



STCENTER.NSF

- Default Home Page
- Contains
 - Sametime Welcome Page
 - Sametime Dynamic Home
 - Sametime Login Form
 - STLogonForm
 - Link to Sametime Connect Download
 - Leftovers, lots and lots of leftovers





STCONF.NSF

- Used for Scheduled Meetings
- Manages
 - Active Meetings
 - Scheduled Meetings
 - Meeting passwords
- Contains
 - Scheduled Meeting Forms
 - Meeting Test Pages when initiated from Client



STSRC.NSF

- Used for Instant Meetings
- Contains
 - Sametime Java Connect
 - WebConnectLaunch
 - Meeting Test Page when initiated from Connect Client



Let me hear a Hallelujah!

- Sametime has had some major database design updates – Finally!
 - Better use of Subforms to reduce the number of pages a designer needs to change
 - Many layout changes can be made to subform "WebViewTemplateOuter"
 - Properties file to manage common strings



What's changed?

- Improved design, now easier to change colors and some layout options
 - StyleSheets are used more!
 - StyleSheets are located in Domino Data directory, not Database
 - Domino\data\domino\html\sametime
 - Internet Explorer use the file
 - meetingCenter.css
 - Mozilla Browsers use the file
 - meetingCenter-moz.css




Changing Meeting Center Text

- Most strings can be found in property files located in \domino\data
 - StConf.nsf strings
 - STConfStrings.properties
 - STCenter.nsf
 - STCenterStrings.properties
 - STLog.nsf
 - STLogStrings.properties
 - STReg.nsf
 - STRegStrings.properties
 - STSRC.nsf
 - STSRCStrings.properties



Changing static text



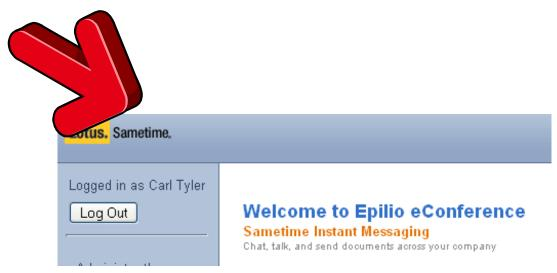
Logged in as Carl Tyler

Log Out

Welcome to IBM Lotus Sametime

Sametime Instant Messaging

Chat, talk, and send documents across your company

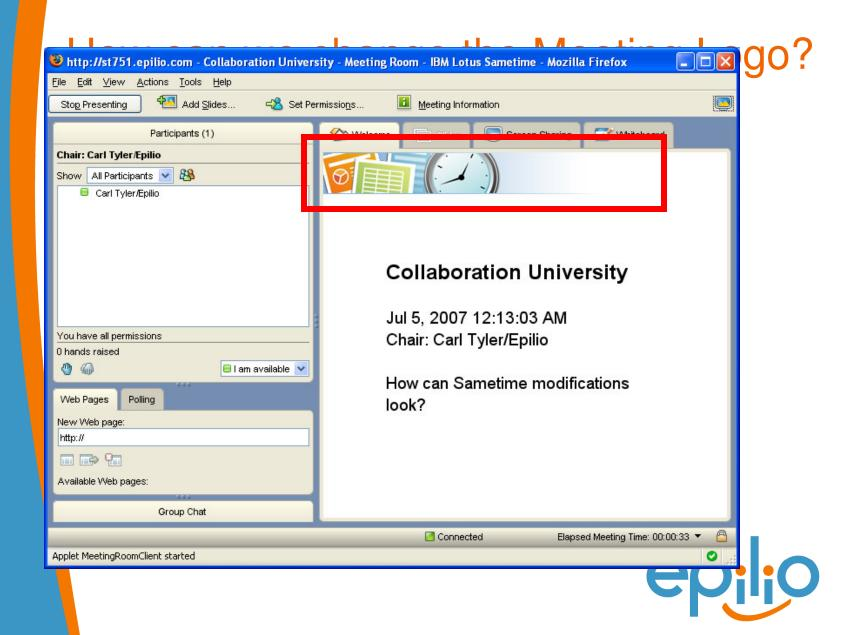


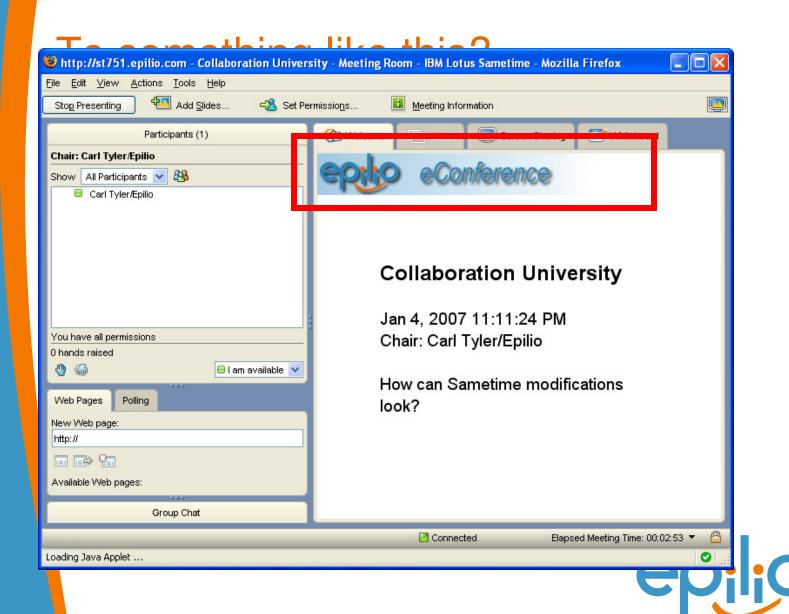


Changing static text (Continued)

- Open relevant file with notepad
 - STCenterStrings.properties
- Find the line that contains the string to change
 - keyWelcomeToSametime = Welcome to IBM Lotus Sametime
- Change it
 - keyWelcomeToSametime = Your welcome message
- Save the file
- Restart the server







Replacing the graphic

- Open the file
 - Domino\data\domino\html\sametime\stmeetingroomclient\ST MRCRes751.jar
- with winzip or other zip tool
- Find the file "Welcome.png" within the zip file and extract it to C:\ maintaining the folder structure
- This will give you a file
 - C:\STMRCRes751\images\welcome\Wecome.png
- Open the file with an image editor
 - Change the image to the one which you want
 - Maintain the dimensions 336x48
- Save and close the file



Replacing the graphic (Continued)

- Return to Winzip, add and select the
 - C:\STMRCRes751\images\welcome\Wecome.png
- Note: ensure maintain folder structure is selected.
- Close WinZip and load up Sametime again
- Note: The image will not appear if the applet in the Java Cache is not deleted.



Online Meeting Toolkit Guide

- What is it?
- What do I have to install?
- Where's the Meeting Center?



What is it?

- An Online Meeting Toolkit that supports a RESTful interface for
 - Creating meetings
 - Updating meetings
 - Deleting meetings
 - Searching meetings
- What do I have to install?
 - Nothing! Part of Sametime 7.5 and later

Where's the Meeting Center?

- Build fully functioning front ends that do not use the meeting center directly, no longer worry about
 - IBM Lotus UI layout choices
 - IBM Lotus Color Schemes
 - IBM Lotus View Layouts
 - Etc.
- Create/Delete/Update from other systems, doesn't have to be a web UI